

SUBMERSIBLE STAINLESS STEEL PUMP \$Q2

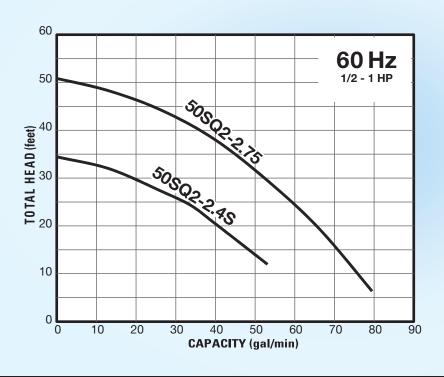
Newly designed SQ Series pumps, now lighter and easier to carry!

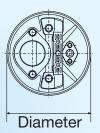


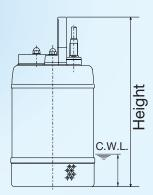


50SQ2-2.4S

- lt is made of 304/316 stainless steel, Nitrile Butadiene Rubber and special resin to stand up to rust and corrosion, and sport a new structural design that makes them even lighter and easier to carry
- Non-toxic white mineral oil used to lubricate mechanical seals allows for use in food / agriculture industries
- The flow-through design and heat resistant silicon carbide mechanical seals Built-in motor protector
- > Designed to fit into an 8-inch pipe







	MOTOR SPECIFICATIONS									Discharge	DIMENSION			Continuous	Pump
MODEL		Phase	Rated Current (A) Single phase Three phase						RPM		Diameter (in.)	Height (in.)	Max. Solids Dia. (inch)	Water Level	Weight (lbs.)
	(HP)		115V	230V	208V	230V	460V	575V		((111.)	(111.)		C.W.L. (in.)	(1231)
50SQ2-2.4S	1/2	Single	5.1	2.9			_	1	3361	2	7 1/16	14 7/16	0.236	2 3/8	23
50SQ2-2.75	1	Three		-	3.4	3.5	2.0	1.5	3320	2	7 1/16	15 3/16	0.236	2 3/8	26